Photo©Thomais Vlachogianni









Plastic Busters CAP

# BUSTING THE MYTHS AND MISCONCEPTIONS RELATED TO MARINE LITTER SOLUTIONS

THOMAIS VLACHOGIANNI | PHD ENVIRONMENTAL CHEMISTRY & ECOTOXICOLOGY

MIO-ECSDE | SENIOR PROGRAMME/POLICY OFFICER


MEMBER OF THE MSFD TECHNICAL GROUP ON MARINE LITTER MEMBER OF THE UNEP/MAP CORMON GROUP WP LEADER OF THE PLASTIC BUSTERS CAP MARINE LITTER EXPERT OF WES





**Mediterranean e-course on marine litter monitoring & mitigation** 

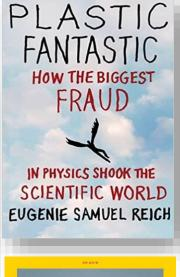
17 & 19 January 2023, 10.00 – 14.00 CET

#### FROM THE ANTHROPOCENE TO THE PLASTOCENE...














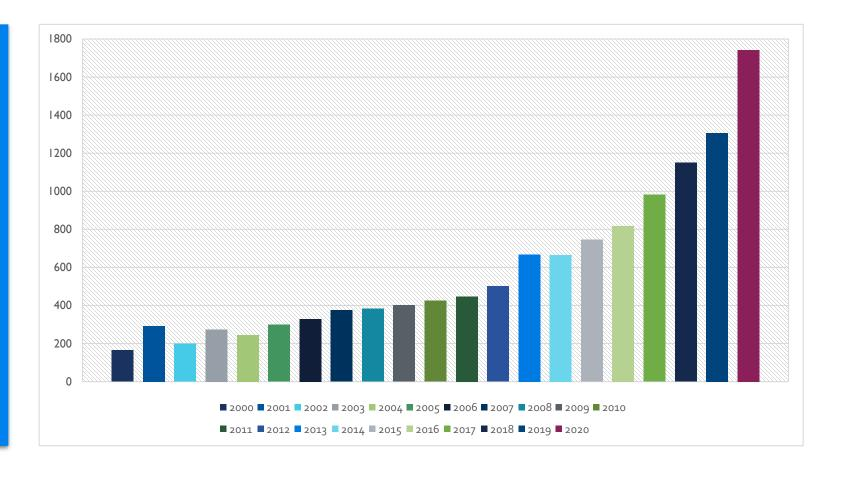




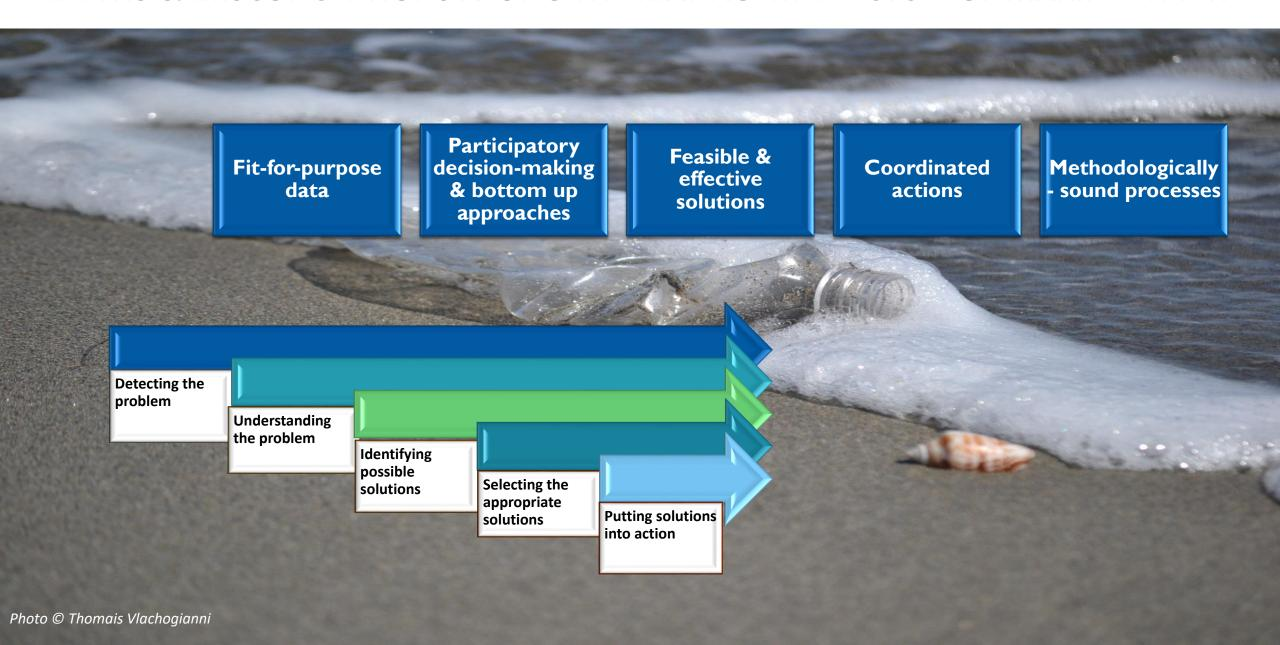


## MARINE LITTER & MARINE PLASTIC POLLUTION | AN INDISPUTABLE GLOBAL THREAT THAT IS GROWING

some 12,400 research articles have been published in the last 20 years documenting the marine litter and marine plastic pollution threat



#### MYTHS & MISCONCEPTIONS ALONG THE MANAGEMENT CYCLE OF MARINE LITTER



#### MARINE LITTER & MARINE PLASTIC POLLUTION SOURCES | FACTS

- Assessing the relative importance of the different sources is challenging given that a considerable percentage of litter items cannot be attributed to a specific source.
- biased towards reflecting marine litter inputs from tourism and recreational activities as most beach litter surveys are carried out in tourism destinations.
- The origin (transboundary effect) of marine litter is difficult to be determined.
- The riverine inputs of marine litter are substantial.

Sea-based

Land-based

offshore mining

shipping

fisheries and aquaculture

tourism and recreational activities

discharges of untreated municipal sewage

industrial outfalls

poor waste management

### MARINE LITTER COMPOSITION | FACTS

- Plastics are ubiquitous in the coastal and marine environment accounting for some **70-90%** of all litter items found. Leakage' of plastics into the ocean can occur at all stages of the production-use-disposal cycle.
- A large amount of litter items found in the Mediterranean are single-use plastic items.
- Fishing and aquaculture related items account for some 37.5% of total items recorded in certain areas of the Mediterranean (Vlachogianni et al., 2018).
- There are **no reliable estimates of the microplastics** quantities entering the marine environment.
- Microplastics greatly outnumber large plastic items in marine systems. Even if all releases of plastic to the environment were to cease immediately, the number of microplastics in the ocean would be expected to continue to increase as a result of continuing fragmentation.



## MARINE LITTER IMPACTS ON MARINE SPECIES | FACTS

663 marine species
worldwide have been
reported to have
encountered marine
litter

A 40 % increase of affected species in the last years has been reported

~ 15 % of the species affected through entanglement and ingestion are included in the IUCN Red List of Threatened Species

Photo: Thomais Vlachogianni

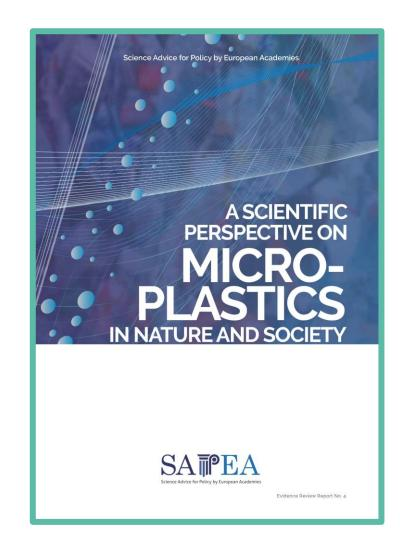
- Uncertainties remain regarding the extent of harm caused to marine species by ingestion of microplastics and their exposure to hazardous chemicals leaching from or adsorbed on microplastics.
- evidence to support or refute potential bio-magnification of particles or associated chemicals.
- Basic toxicological data on the consumption of microplastics and nanoplastics by humans for a food risk safety assessment are lacking.
- Measuring the full economic cost of marine litter e.g. including the inhibition of the proper functioning of marine ecosystems is not possible.

#### MARINE LITTER IMPACTS | FACTS



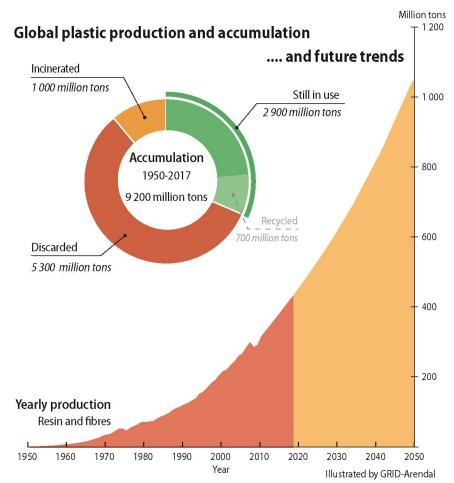
#### MICROPLASTICS – WHAT DO WE KNOW?

- A lot is already known about microplastics, and more knowledge is being acquired, but some of the evidence remains uncertain and it is by its nature, complex (for instance, differences in size, shape, chemical additives, concentrations, measurements, fates, unknowns, human factors, actions).
- There is a fair knowledge of microplastics concentrations for freshwaters and the ocean surface, but little is known about concentrations and implications of microparticles below the ocean surface.
- Most microplastics go in and out of most organisms, and as with many chemicals, 'the poison is in the dose'. Most effect studies are performed using concentrations that are much higher than those currently reported in the environment, or using very small microplastics for which limited exposure data exists, or using spherical ones which are not representative of real-world types of particles, or using relatively short exposure times. Currently, it is not known to what extent these conditions apply to the natural environment. This limits the reliability of the risk assessments.



#### THE PLASTIC AGE

Plastics have become the basic component for manufacturing numerous everyday products, and since the 1950s, their production has consistently grown, with their global production expected to double by 2035.



#### UNEP (2021). From Pollution to Solution: A global assessment of marine litter and plastic pollution. Nairobi.

#### **TOP BENEFITS OF PLASTICS**

**Durable** 

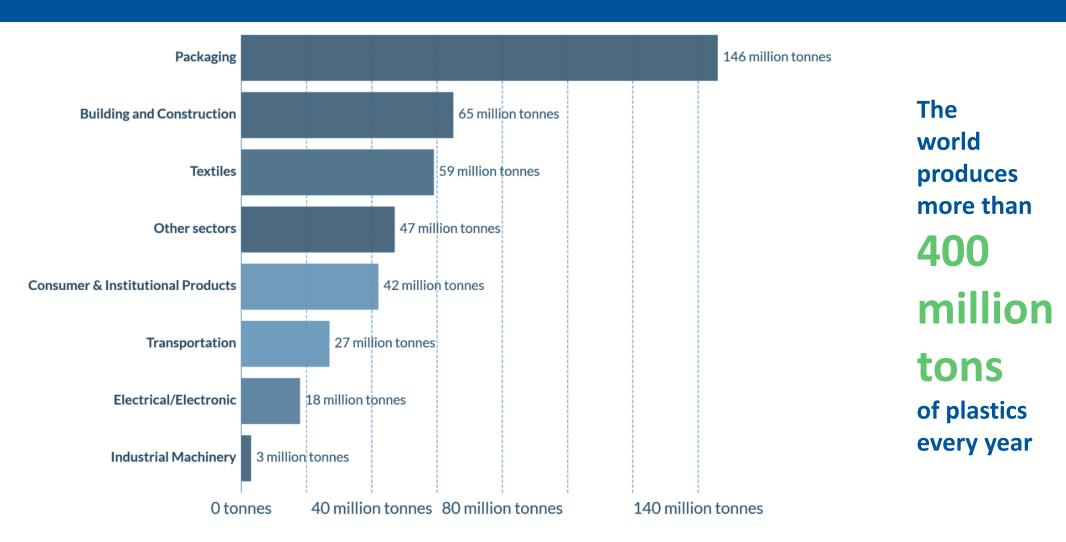
Lightweight

Versatile

**Inexpensive?** 

There are hidden costs associated with the environmental consequences of plastic production.

#### **GLOBAL PLASTIC PRODUCTION BY INDUSTRIAL SECTOR, 2015**



Source: Geyer, R., Jambeck, J. R., Law, K. L., 2017. Production, use, and fate of all plastics ever made. Science Advances, 3(7), e1700782.

#### WISE USE OF PLASTICS WITHIN A CIRCULAR ECONOMY

Source

Manufacture

Distribute

Consume

Waste





#### THE RECYCLING OF PLASTICS | LIMITATIONS & COMPLICATIONS

- ☐ The complexity of plastic recycling brings high costs associated with infrastructure and processing. In addition, the quality of plastic degrades during recycling and may contain contaminants that can compromise the integrity and safety of recycled products.
- ☐ Extended Producer Responsibility schemes can result in design changes that enable the effective and efficient recycling of product waste.
- Mandatory use of recycled content in plastic products increases the demand for recycled.



#### **CAN MARINE PLASTICS BE RECYCLED?**







#### WHAT ARE PLASTIC ITEMS MADE OF?

#### **Thermoplastics**

capable of being repeatedly moulded, or deformed plastically, when heated

remoulded by melting

**Thermosets** 

once formed, cannot be

Polyethylene Terephthalate (PET);
Polypropylene (PE); Low Density
Polyethylene (LDPE); High Density
Polyethylene (HDPE); Polystyrene
(PS); Expanded Polystyrene (EPS);
Polyvinyl-chloride (PVC);
Polycarbonate; Polypropylene (PP);
Polylactic acid (PLA);
Polyhydroxyalkanoates (PHA)

Polyurethane (PUR), Phenolic resins, Epoxy resins, Silicone, Vinyl ester, Acrylic resins, Ureaformaldehyde (UF) resins

Polymer	Plastic product
HDPE	Milk bottles, freezer bags, shampoo bottles, ice cream containers
PET	Bottles for water and other drinks, dispensing containers for cleaning fluids, biscuit trays
LDPE	Bags, trays, containers, food packaging film
PP	Microwave dishes, potato chip bags, bottle caps
PS	Cutlery, plates and cups
EPS	Hot drink cups, insulated food packaging, protective packaging for fragile items

#### **BIO-BASED VS PETRO-BASED PLASTICS**

Bio-based plastics made from renewable resources

Petro-based plastics

made from nonrenewable petroleum
based resources

- Renewable resources can include corn, potatoes, rice, soy, sugarcane, wheat, and vegetable oil.
- Two very common examples of bio-based plastics are biopolyethylene and poly(lactide). While most of the conventional polyethylenes are produced from fossil fuel, bio-polyethylene a leading bio-based plastic is produced entirely from biomass feedstock.



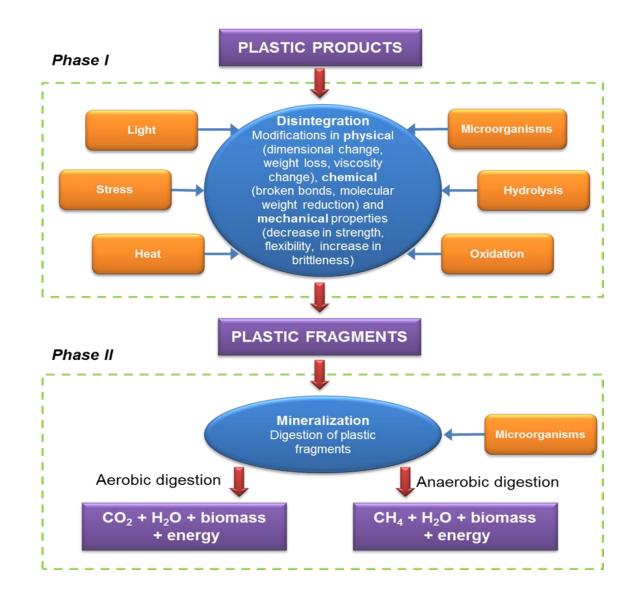






#### **DEGRADATION OF PLASTICS**

- The degradation of plastics is defined as the process that induces changes in the polymer properties (deterioration of functionality) due to chemical, physical or biological reactions.
- Depending upon the nature of the causing agents, polymer degradations have been classified as thermal- (heat), photo- (sunlight), oxidative- (oxygen), hydrolytic- (water), mechanical- (stress), and bio- (microorganisms) degradation.



# DEBUNKING THE MYTHS & MISCONCEPTIONS ABOUT MARINE LITTER PREVENTION & MITIGATION ACTIONS

Substituting 'conventional' plastics with biobased plastics is merely a distraction to the marine litter issue.

End-of-pipe solutions such as cleanup operations cannot address the issue.

Biodegradable and compostable plastics pollute our coasts and seas just like conventional plastics, as they behave quite differently in the marine environment than in a terrestrial setting (landfill, composter) where the conditions required for rapid biodegradation are unlikely to occur. In addition, mixing of such plastics with normal plastics in the recycling stream may compromise the properties of the newly synthesised polymer.


#### PHOTOGRAPH BY JUSTIN HOFMAN



#### **EC GUIDELINES ON SINGLE-USE PLASTIC PRODUCTS**

'Plastics manufactured with modified natural polymers, or plastics manufactured from bio-based, fossil or synthetic starting substances are not naturally occurring and should therefore be addressed by the SUPs Directive. The adapted definition of plastics should therefore cover polymer-based rubber items and bio-based and biodegradable plastics regardless of whether they are derived from biomass or are intended to biodegrade over time'

Commission guidelines on single-use plastic products in accordance with Directive (EU) 2019/904 of the European Parliament and of the Council on the reduction of the impact of certain plastic products on the environment (2021/C 216/01)



#### CAN CHEMICAL 'RECYCLING' SOLVE THE PLASTIC POLLUTION CRISIS?

energy-intensive

produces greenhouse gas emissions

requires/emits chemicals

logistical & economic issues related to collection and sorting

The related technology is still largely in the research and development phase.



## THE EUROPEAN WASTE HIERARCHY AT THE HEART OF MARINE LITTER PREVENTION & MITIGATION INTERVENTIONS

Phase out or eliminate

This option refers to the absolute removal of a plastic item from a business, i.e. no bottled water is given to customers.

Reuse

This option refers to deploying a reusable alternative, i.e. by joining a reusable coffee-to-go cup scheme.

Reduce

This option refers to the reduction of the use of plastic items, i.e. by providing it to a customer only when requested (handing out a carrier bag only upon request).

Replace with a sustainable or more sustainable alternative

This option refers to replacing a plastic item in use with a less harmful alternative i.e. replacing a plastic straw with a 'straw' straw or replacing a plastic cup with a FSC non-plastic-coated paper cup.

Improve recycling

This option refers to ensuring that a plastic item that is necessary due to a regulation or due to the unavailability of alternatives, is fully recyclable, is appropriately collected and recycled.













Plastic Busters CAP



















